Rural Travel Fund 2022 Snapshot



JULY 2021 - JUNE 2022

Sport NZ's Rural Travel Fund (RTF) helps lower travel barriers for rural sport clubs and school teams where players aged between 5 and 19 years require subsidies to assist with transport expenses to local sporting competitions. This Fund has been in place since 2003 and has provided financial assistance to applicants totalling \$7,028,524. 35 Territorial Authorities receive support through this fund.

Applications

	2020-2021	2021-2022	
Approved applications	430	357	
Club Applications	229	197	
School Applications	201	160	

Investment

	2020-2021	2021-2022
Approved funding	\$547,535	\$506,496
To Clubs	\$293,782	\$284,021
To Schools	\$253,753	\$222,475

Requests for funding in 2021-22 totalled \$1,353,100 Approved funding in 2021-22 totalled \$506,496

Investment levels into top 10 sports

Combined Sports* where funding is sought for more than one sport	\$177,684
Football	\$69,265
Rugby	\$64,132
Netball	\$41,401
Hockey	\$35,473
Swim Aquatics	\$21,524
Cricket	\$18,911
Rugby League	\$15,530
Softball	\$10,500
Basketball	\$9,700



Funding by sport

Individual Sports and Combined Sports* compared with 29 in 2021 *Where funding is used for more than one sport

	2020-2021	2021-2022
Rugby	\$72,090	\$64,132
Football	\$68,801	\$69,265
Netball	\$42,230	\$41,401

c



Participation by sport

>7%

of approved applications identified funding directly into rugby, football or netball compared with 34% in 2020 and 29% in 2021

	2020-2021	2021-2022
Rugby	3,710	2680
Football	3,393	2750
Netball	1,501	1882

Key Findings



hildren participating in sport through clubs a	ind schools,
compared with 29,885 in 2021	

	2020-2021	2021-2022		2020-2021	2021-2022
Clubs	229	197	Schools	201	160
Tamariki & Rangatahi assisted	15,032	12,831	Tamariki & Rangatahi assisted	14,853	14,090
Per participant	\$21.22	\$22.14	Per participant	\$15.82	\$15.79

Demographics

Involvement via schools

3581 primary school aged 10509 secondary school aged

Gender Data

10.152 female participants

Involvement via clubs

8080 primary school aged

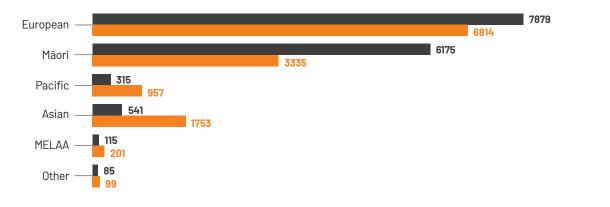
4751 secondary school aged

12,802 male participants

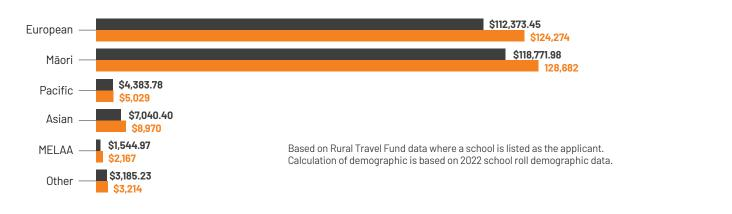
269 disabled individuals identified as receiving support from this fund.

Gender data reported against 22,954 vs. 26,921 participants impacted by this fund. Noted that reporting in this area has improved from 2020-21.

Participation by Ethnicity (School Only)



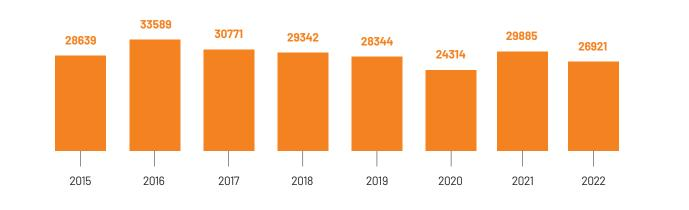
Investment by Ethnicity (School Only)



Participation Data

The Rural Travel Fund impacted 2964 less	Participation by Ethnicity			Investment by Ethnicity		
tamariki and rangatahi		2021	2022		2021	2022
in 2021-22 than in the previous year.	European	7879	6814	European	\$112,373	\$124,274
	Māori	6175	3335	Māori	\$118,772	\$128,682

Tamariki and Rangatahi Impacted by RTF 2015-2022



sportnz.org.nz

Te Kāwanatanga o Aotearoa New Zealand Government